



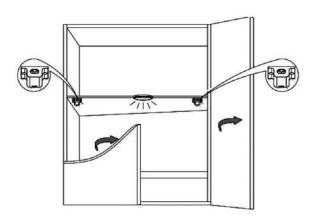
## **DOUBLE SENSOR SENSORS AND SWITCHES**

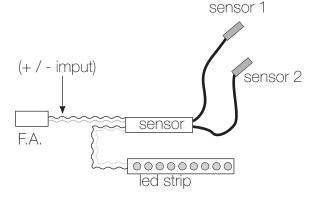
Ref: 41.015

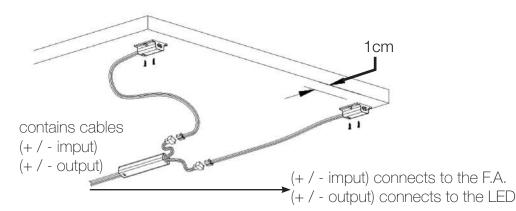
Pseudo double sensor which is recommended for use in wardrobes with 2 doors and drawers and works at 12V-24V. Working range (ON-OFF) 0-4cms.

This product is only recommended for indoor use and only 1 sensor can be used in the same installation. The "cell" detecting cable must not be cut as this could cause failure.

WARNING: the installation of the sensor with the led strip must be carried out without connecting to the power supply (the line must be disconnected from 230V) as this could shut off and cause malfunctioning.



















ower	р

ower

voltage voltage

Power (W)	36W (12V)
Power (W)	72W (24V)
Channels (output)	1
Amps	3A
Measurements	65x12x11mm
On-Off	0 - 4cm
Working temperature	-20°C / +45°C
Weight	30g
Waterproofing	IP20
Packaging	1 unit
Guarantee	2 years

